

Model:	HS-21	Item #:	Date:
Droject:		01	Assessed Bo
Droject		Otv	Approved By:

12"W Hand Sink with Royal Series Faucet

Hand Sinks



Model	Description	
HS-21	12"W Hand Sink with Royal Series Faucet	

Replacement Parts & Accessories

-		
10-435L	4" Center Faucet w/ 4-1/2" Double Bend Spout	
16-232L	Spout-Mount Eyewash	
21-300L	Silver Series Faucet Valve Repair Kit	
21-311L	Wrist Blade Handle Kit	
21-443L	E-Z Install Flexible Water Line Kit	
21-451	Hands-Free Spout Valve	
23-121	1-1/2" Full Flange Stainless Steel Drain	
23-157	Overflow Assembly	
H-100	Chrome Plated P-Trap, 1-1/2" IPS	
H-101	Deck Mount Soap Dispenser	
H-105	Wall Mount Towel Dispenser	
H-108-9	Stainless Steel Skirt, Factory Installed	
H-110	Side Support Brackets	
H-115	12"W Soap & Towel Dispenser	
H-116	Wall Mount Soap Dispenser	
FG-L2	Factory Installed Side Splash, Left Side	
FG-LR2	Factory Installed Side Splash, Left & Right Sides	
FG-R2	Factory Installed Side Splash, Right Side	
SG-L2	Field Installed Side Splash, Left Side	
SG-LR2	Field Installed Side Splash, Left & Right Sides	
SG-R2	Field Installed Side Splash, Right Side	
WB-1712	Wall Bracket for 12"W Hand Sinks	

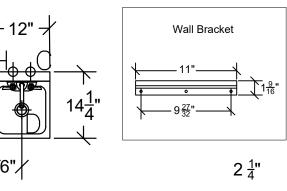
Specifications

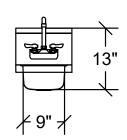
■ 12"W x 14-1/4"D x 13"H		
12 W X 14-1/4 D X 13 11		
 9"W x 9"D x 5" deep drawn bowl with stamped rim to prevent spillage 		
 4" center wall mount faucet (14-4XXL) with 4-1/2" double bend spout (21-430L) 0.5 GPM aerator 		
■ 1-1/2" stainless steel drain		
1/2" IPS hot and cold water1-1/2" IPS drain outlet		
20 gauge stainless steel		
ount Bracket • Offset design for added strength		
• 20 lbs.		

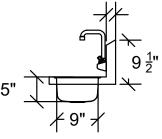
Product Compliance

- NSF/ANSI/CAN 61: Q<1
- ASME A112.8.1-2012/CSA B125.1-12
- NSF/ANSI 372
- ASME A112.19.3/CSA B45.4
- NSF 2









California Prop 65 Warning:

This product can expose you to chemicals including lead and lead compounds, which are known to the State of California to cause cancer and birth defects or other reproductive harm. For more information go to www.P65Warnings.ca.gov.