

	Model:	Item #:	Date:
Œ)			
	Project:	Qty:	Approved By:

Dry Storage Back Bar Cabinets

Royal Series Underbar



Optional Accessories

Model	Description		
BS-100	6" Stainless Steel Legs (Set of 4)		
BS-101	6" Stainless Steel Legs (Set of 6)		
BS-102	4" Stainless Steel Legs (Set of 4)		
BS-103	4" Stainless Steel Legs (Set of 6)		
BS-106	Left Side Stainless Steel Kick Plate		
BS-107	Right Side Stainless Steel Kick Plate		
BS-124	24" Stainless Steel Front Kick Plate		
BS-148	48" Stainless Steel Front Kick Plate		
BS-160	60" Stainless Steel Front Kick Plate		
BS-172	72" Stainless Steel Front Kick Plate		
BS-500	Blue LED Light		
BS-501	Warm White 3500K LED Light		
BC-130	2" Overall Casters (1" Wheels, Set of 4)		
BC-131	2" Overall Casters (1" Wheels, Set of 6)		
BC-132	3" Overall Casters (2" Wheels, Set of 4)		
BC-133	3" Overall Casters (2" Wheels, Set of 6)		
BC-134	4" Overall Casters (3" Wheels, Set of 4)		
BC-135	4" Overall Casters (3" Wheels, Set of 6)		
BC-136	5" Overall Casters (4" Wheels, Set of 4)		
BC-137	5" Overall Casters (4" Wheels, Set of 6)		
BC-138	6" Overall Casters (5" Wheels, Set of 4)		
BC-139	6" Overall Casters (5" Wheels, Set of 6)		

Standard Features

- 35"H without top, 36"H with optional 1" stainless steel top
- 24" front to back depth (25" with top)
- Stainless steel handles with built-in locks
- Choice of door styles and finish (see configuration table below)
- Heavy duty doors with built-in locks
- All stainless steel, coved corner interior
- NSF epoxy coated durable shelves (1 bottom & 2 adjustable shelves per door)
- Pre-drilled bottom for optional legs or casters (uses 1/4-20 self tapping 1/2"L screw)

Models

Model	Length	Doors	Weight*
BD24	24"	1-Door	120 lbs.
BD48	48"	2-Door	160 lbs.
BD72	72"	3-Door	280 lbs.

^{*}add 20 lbs. for models with optional 1" stainless steel top

Specifications

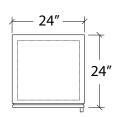
Тор	18 gauge galvanized sub top (optional 20 gauge 1" stainless steel top)		
Sides	20 gauge stainless steel		
Back	■ 20 gauge galvanized steel		
Bottom	■ 18 gauge galvanized steel		
 20 gauge stainless steel walls with covered in the stainless steel walls with steel wall walls with steel wall wall wall wall wall wall wall w			
Insulation	■ 2" thick foamed-in-place polyurethane		
Exterior	Black vinyl clad models: 20 gauge stainless steelStainless steel models: 20 gauge stainless steel		
Doors	 Self-closing 24"W heavy duty doors available in black vinyl or stainless steel door finish Stainless steel handles with built-in locks Door opening: 19-3/4"W x 29-11/16"H 		

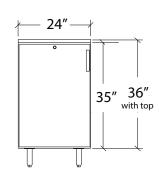
Dry Storage Back Bar Cabinets

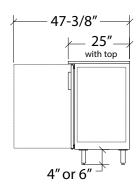
Royal Series Underbar

24" One-Door

Models starting BD24

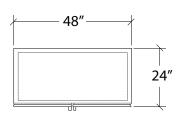


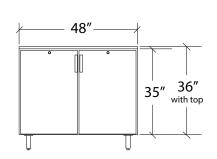


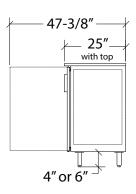


48" Two-Door

Models starting BD48

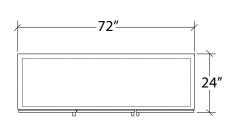


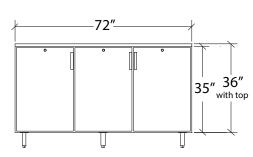


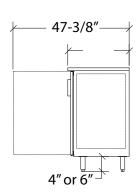


72" Three-Door

Models starting BD72







Note: Optional casters raise height 1" higher than wheel size

Note: Optional 4" or 6" legs available