

Model:

Item #: \_\_\_\_\_ Date: \_ Qty:\_\_

**Specifications** 

\_\_\_\_\_ Approved By: \_

## **Royal Series Four Compartment Bar Sinks**

**Royal Series Underbar** 



## **Product Compliance**

NSF/ANSI 2

ASME A112.19.3/CSA B45.4



**WARNING:** Plumbing connections should be made by qualified personnel who will observe all applicable plumbing, sanitary and safety codes.

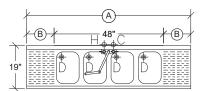
	Depth	Length	Drainboard Size	Left Side to Drain			
Model	(Front to Back)	(A)	B	C	Bowls	Bowl Location	Wgt. (Ibs.)
KR19-44C	19"	48"	-	4"	4	Center	65
KR19-64C	19"	72"	(2) 12"	15"	4	Center	79
KR19-74C	19"	84"	(2) 18"	21"	4	Center	91
KR19-84C	19"	96"	(2) 24"	27"	4	Center	99

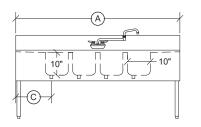
NOTE: Letter at end of Model Number represents Bowl Location

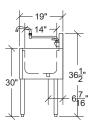
Sink Bowl	<ul> <li>20 gauge stainless steel 10" x 14" x 10" deep</li> <li>Furnished with 1-1/2" IPS rear corner drain (Model 23-122) and 7-1/2" overflow pipe</li> <li>20 gauge stainless steel reinforced with welded braces every 6"</li> <li>Integrated drainboards (except KR24-74C)</li> </ul>				
Drainboard					
Faucet	<ul> <li>4" OC wall or deck mount faucet with 1/4 turn ceramic cartridge valves</li> <li>KR19 includes wall mount faucet</li> <li>KR24 includes deck mount faucet</li> </ul>				
Plumbing	<ul><li>Hot/Cold Water: 1/2" IPS</li><li>Drain: 1-1/2" IPS</li></ul>				
Legs	<ul> <li>1-5/8" tubular 16 gauge stainless steel with grey plastic bullet foot</li> </ul>				
Front Apron	<ul> <li>20 gauge stainless steel clad over 20 gauge galvanized steel</li> </ul>				
Sides	<ul> <li>20 gauge stainless steel</li> </ul>				
Backsplash	<ul> <li>20 gauge stainless steel</li> </ul>				
Back & Bottom	<ul> <li>20 gauge galvanized steel</li> </ul>				

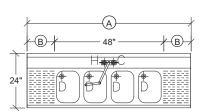
Model	Depth (Front to Back)	Length	Drainboard Size B	Left Side to Drain	Bowls	Bowl Location	Wgt. (Ibs.)
KR24-44C	24"	48"	-	4"	4	Center	72
KR24-64C	24"	72"	(2) 12"	15"	4	Center	89
KR24-74C	24"	84"	(2) 18"	21"	4	Center	100

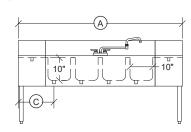
NOTE: Letter at end of Model Number represents Bowl Location

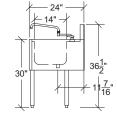












Krowne Metal Corporation • 100 Haul Rd. Wayne, NJ 07470 • P: (800) 631-0442 • customerservice@krowne.com • krowne.com Due to our commitment to continued product improvement, specifications are subject to change without notice. Rev. 02/2023 • 5.13